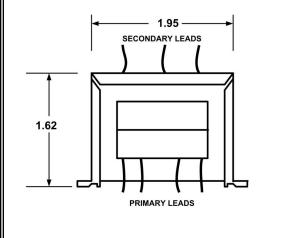
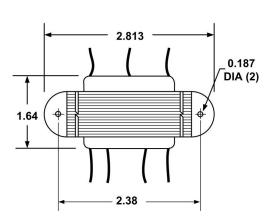
PSL & PDL - CHASSIS MOUNT WITH LEAD WIRES, POWER TRANSFORMER





- 1. Electrical Specifications
 - A. Maximum Power: 15 VA
 - B. Input Voltage and Frequency: 115V & 115/230V @ 50/60Hz
 - C. Hi-Pot: 2500 Vrms 1 minute
- 2. Marking: Wabash Transformer, part number (see table), date code, terminal numbers
- 3. Agency Approval:

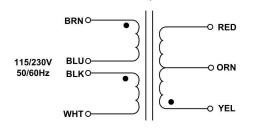
UL/cUL 5085-2 Recognized (File E47299)

Insulation File No. E95662



Part No.		
115V	115/230V	Secondary
PSL-15-10	PDL-15-10	10VCT @ 1.5A
PSL-15-126	PDL-15-126	12.6VCT @ 1.19A
PSL-15-16	PDL-15-16	16VCT @ 0.94A
PSL-15-20	PDL-15-20	20VCT @ 0.750A
PSL-15-24	PDL-15-24	24VCT @ 0.625A
PSL-15-28	PDL-15-28	28VCT @ 0.536A
PSL-15-36	PDL-15-36	36VCT @ 0.417A
PSL-15-48	PDL-15-48	48VCT @ 0.312A
PSL-15-56	PDL-15-56	56VCT @ 0.268A
PSL-15-120	PDL-15-120	120VCT @ 0.125A

Single Primary				
115V 50/60Hz	BLK O	• O YEL		



Dual Primary

• Indicates Like Polarity

Wabash Transformer	POWER TRANSFORMER	PSL-15-XXX PDL-15-XXX	
CONTENTS OF THIS DRAWING ARE SUBJECT TO CHANGE WITHOUT PRIOR NOTICE	Wabash Transformer 101 Industrial Park Drive, Clarence, IA 52216	Dim: Inches	Sheet 1 of 1
PROPRIETARY NOTICE: THIS DRAWING PRINT OR DOCUMENT WABASH TRANSFORMER RETAINS THE EXCLUSIVE RIGHT OF CONFIDENCE FOR CONSIDERATION BY THE RECIPIENT ALON	DISSEMINATION, MANUFACTURE AND SALE. THIS DRAV	VING, PRINT OR DOCUM	ENT IS SUBMITTED IN